

# Key Considerations in Trauma-Informed Interviewing

Marya Simmons, SAKI TTA Consultant Lt. Jordan Satinsky, Deputy Commander, Montgomery County Police Department This project was supported by Grant No. 2015-AK-BX-K021 awarded by the Bureau of Justice Assistance. The Bureau of Justice Assistance is a component of the U.S. Department of Justice's Office of Justice Programs, which also includes the Bureau of Justice Statistics, the National Institute of Justice, the Office of Juvenile Justice and Delinquency Prevention, the Office for Victims of Crime, and the SMART Office. Points of view or opinions in this document are those of the author and do not necessarily represent the official position or policies of the U.S. Department of Justice.



# Objectives

- Recognize the signs and symptoms of trauma
- Conduct thoughtful and effective victim interviews
- Identify key considerations when conducting these types of interviews
- The importance of working as a team

Key Considerations for Conducting Collaborative Trauma Informed Interviews

Changing the interview to better fit the victim and our case

#### 

"Can you tell me what happened?"

# Disclosure

- It is often a process, not a single event
- Victims may disclose more over time
- Do not force victims to fill in details
- Most importantly: Let Your Victim Talk
- Privacy and police reports/investigations

# Before the (Re)Interview

Things to Consider

# Preparation

- Report review
- Review the statements of: victim, witnesses, defendant, nurses, etc.
- Talk to the responding officer (if possible)
- Review evidence, photos, medical records, etc.
- Listen to 911 tapes
- Review defendant's and victim's criminal history

#### Preparation

- Golden Rule: Make sure you know everything about this case!
- Do not wing it!
- Your victim will know
- We are trying to gain his/her trust

# Let's Talk...

- Determine the best method of contact as a team
- Confidentiality
- Who knows?



The Basic Concepts

- Police are taught to hunt for the truth
- Investigations are predicated on evidence, our experience, and the truth
- Without training about trauma and how it affects victims, we won't have a great understanding of victims or how they respond

- Rape victims and recounting their attack
- Why?
- Because the brain shuts certain parts off
- The memory area can be most affected
- Science has shown, many rape victims memories will return

- Rape victims' memories can return out of order
- Can be problematic for the untrained investigator
- Need to keep an open mind


# Look Beyond the Report

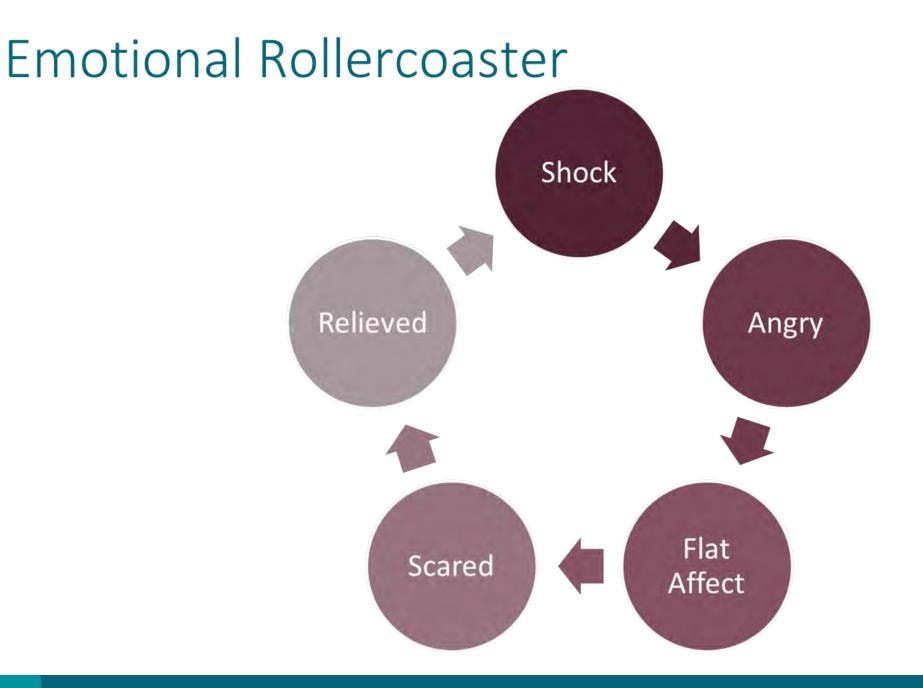
- Building a rapport
- Memory changes
- Do not interrupt active listening
- Open mind



# Body Language

- Eye contact
- Posture
- Hands
- In the present?
- Gauge level of understanding
- Does the victim understand what is being said?





#### Where should the interview occur?

What Best Fits Your Victim vs What You Have Available

#### Here?



#### Or Here?



#### Who should be in the room for the interview?

What Best Fits Your Victim vs What You Have Available

# Who is in the room?

- The victim
- The investigator
- The victim advocate

# Law Enforcement and Victim Advocates

What Victim Advocates Bring to the Table:

- Training and Certification
- Crisis Intervention
- Safety Planning
- Maintaining Communication (check-in, case updates, etc.)

**Benefit: To enhance support** 



# Support and Compassion

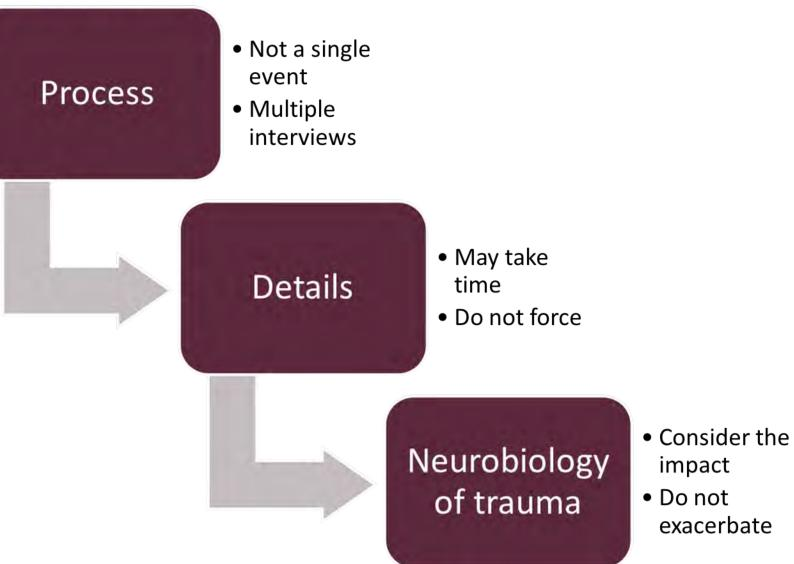
- Know when to give space
- Silence is okay
- Apologizing is okay
- Transparency



# Different Approach

- Usual practice in other cases is to establish a timeline and key facts
- Encourage victims to describe the assault in their own words
- Do not interrupt
- Do not antagonize or zero in on discrepancies
- Do not force victims to prematurely try to piece together fragmented memories
- Do not interrogate

### Process Approach



# Victim-Centered

- Adapt to meet the needs of the victim
- Let victim know that you are part of a team that is here to offer support
- Meet the victim's physical needs before any interview (e.g., food, clothing, sleep)

# Victim-Centered Cont.

- Mirror language used by the victim
- Recognize how societal myths and stereotypes affect everyone, even victim
- Avoid language that could be perceived as judgmental
  - Why did you?
  - Why didn't you?
- Ask open ended questions
  - What are you able to tell us?

# **Rapport Building**

- Engage on relevant topics
- Gather background information
- Ask about family or topics that they care about
- Avoid re-victimization
- Put victim at ease/ allow some measure of control of interview
- Share commitment to victim-centered service

# Victim Advocates

- Safety Planning:
  - Identify and develop a plan
- Case Management
  - Mental Health
  - Drug & Alcohol Dependency
  - Housing/Utilities/Childcare
  - Employment
- Maintaining communication (check-in, case updates, etc.)



# Initial Interview

- Rapport building
- Identify needed services
- Provide information about your role and the process
- Get contact information
- General facts of the case
- Identify witnesses and evidentiary leads
- Address safety concerns; talk about witness intimidation
- Allow victim to ask questions

### In-depth Interview

- Timing and victim's needs should be considered
- Schedule with advocate
- Let victim know that this conversation will be longer
- Allow victim to take breaks
- Follow up on initial interview topics, including services and safety plan


# **Open Questions**

Invites victim to provide as much information as possible

- What was the party like?
- What are you able to tell me about what happened once you were alone?
- How did the night start?
- Can you tell me more about that?

# Funnel Approach

- Open questions
- Follow up
- Closed
- Leading
- Summary



# **Closed Questions**

Narrow and seek a one or two-word answer

- When you left your house, was it dark outside?
- Did you pay for the drinks?
- Do you remember anyone taking photos at the party?

# Avoid Accusations and Ask Better Questions

- Why didn't you . . . ?
- Why did you . . . ?
- What are you able to tell me about . . . ?
- Do you remember . . . ?

#### Follow-up Questions

Used to clarify a response to an open question

- When you say that he gave you a funny look, can you describe that a little more?
- You said that there was a "tussle" what do you mean by that?

#### Be careful not to interrupt the flow of the victim's experience

# Leading Questions

Suggests an answer in the question and are used to confirm facts that logically flow from the victim's responses

- You drank the shot he bought you?
- Your friend was not there at that point?

Use <u>when appropriate</u>

# Trauma and Disclosure

- Avoid chronological questions
- Allow victim an opportunity to describe experience
- Ask for sensory, emotional, and physiological information
- Ask follow up questions to clarify language



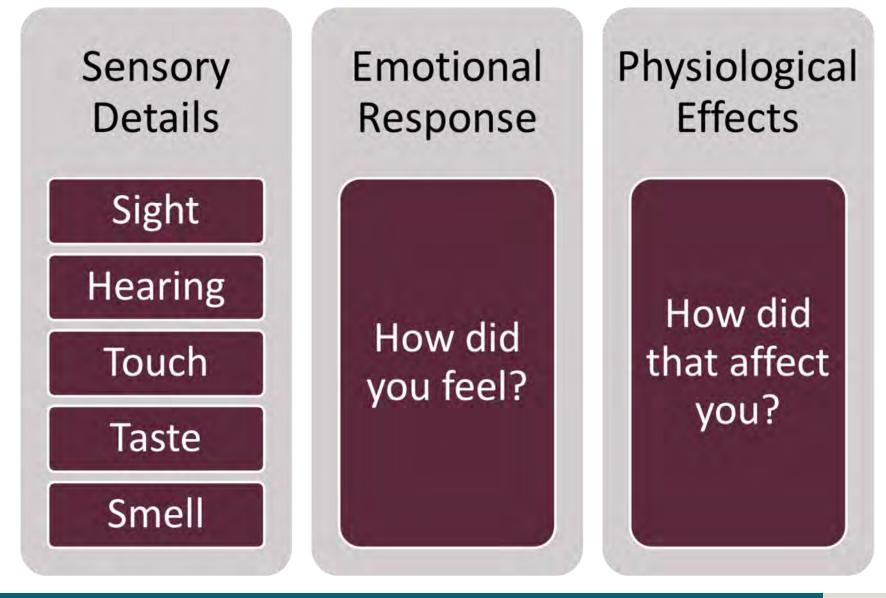
Review the facts and victim's responses or reactions you have learned in the interview and invite the victim to elaborate or explain anything necessary

#### Recreate the Reality

# When he held his hand to my throat, I could feel it on the other side. I thought I would die. I was sick before it went.

These questions may trigger traumatic memories.

#### Recreate the Reality



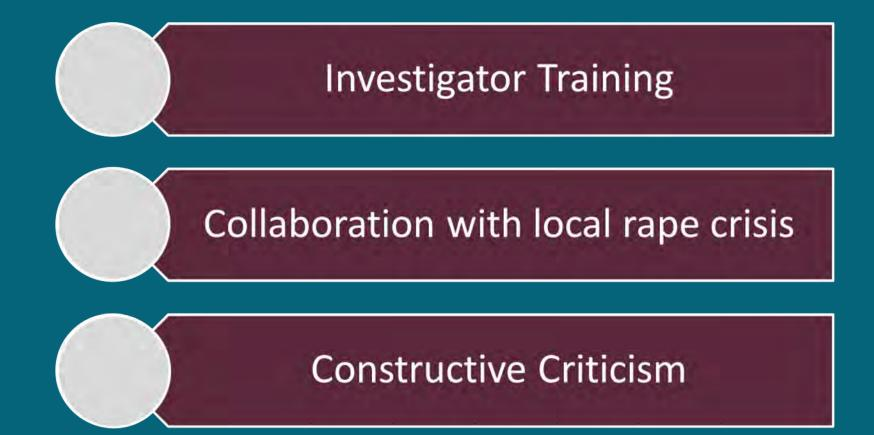
#### Breaking up the Monotony

**Redirect the conversation** 

Remember special events and dates

Don't have the same conversation

Follow up on conversations in a timely manner



Willing to Adapt to a New Generation of Advocacy

# Case Example

The conversation may go in a different direction

- Trauma triggers other memories
- Re-Victimization
- Crisis Intervention

Case Example: A.J.



# The Truth

- Honesty is key
- Reassure victim that s/he will not be judged
- Recreates the reality of the crime
- Make victim comfortable; be respectful
- Want unflattering details
- Knowledge = power
- Prosecutor might keep "bad" information out
- Lies are often "face saving" and always relevant and admissible

# Benefits

- Victims able to provide detail in her/ his own words
- Elicits sensory details
- Helps prosecutors and investigators identify corroborating evidence



# **Contact Information**



#### Lieutenant Jordan Satinsky

Deputy Director, Special Victims Investigations Division Montgomery County Police Department (240) 876-0477 Jordan.Satinsky@montgomerycountymd.gov

Marya L. Simmons SAKI TTA Consultant (216) 272-0991

maryasmmns77@gmail.com